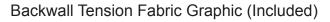
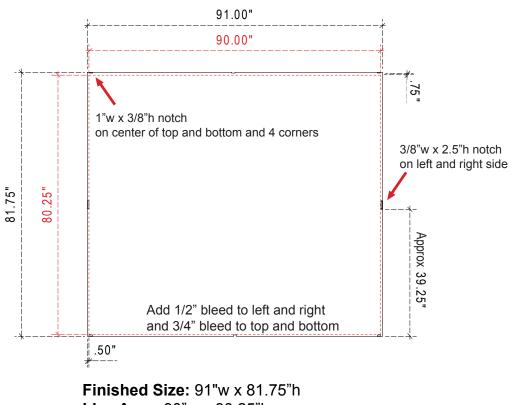


Sacagawea Backwall Graphic Dims VK-1230 10'x10'

Product Name: VK-1230Process: Colossus 8-ColorMaterial: Poly Knit 9Effective Date: 09/20/13

**NOTE:** Graphic files must be @ 150 dpi Finished Size. DO NOT send Flattened Files. Production can not manipulate the content, proportion or color of these files.





Live Area: 90"w x 80.25"h

Sew 1/2" hook Velcro into front perimeter



Sacagawea Straight Canopy Structure Dims VK-1230

Product Name: VK-1230

Process: See Below

Material: See Below

**Effective Date:** 09/20/13

**NOTE:** Graphic files must be @ 150 dpi Finished Size. DO NOT send Flattened Files. Production can not manipulate the content, proportion or color of these files.

Single Sided: NO

Double Sided: YES

#### Fabric Option

Knit 9 Unprinted Twill

# Print/Cut Size

115" (w) X 38" (h) 114" (w) X 38" (h)

# **Final Size**

114" (w) X 19" (h) 113" (w) X 19" (h)

### Zipper Length

113.25" 113.25"

# Sewing Instructions:

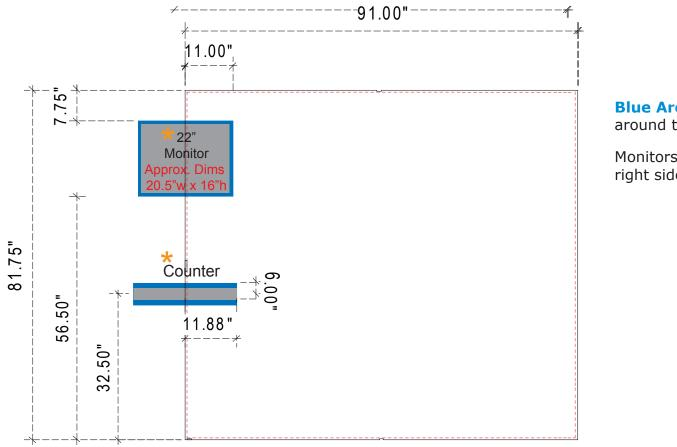
Zipper sewn across top. Seam sides using a 1/2" seam. Test hang on frame.



#### Sacagawea Backwall Accessories (Counter/Monitor) 10'x10'

Product Name: VK-1230Process: Colossus 8-ColorMaterial: Poly Knit 9Effective Date: 09/20/13

**NOTE:** Graphic files must be @ 150 dpi Finished Size. DO NOT send Flattened Files. Production can not manipulate the content, proportion or color of these files.



**Blue Area** indicates 3/4" bleed area around the counter and the monitor

Monitors can be positioned on left or right side of 10ft unit.

**NOTE:** When adding Monitors and Counters to the Sacagawea unit, portions of the graphic will be covered. Please design graphic layout according to suggested locations. -See Header Graphic Dims for header locations.\*

**NOTE:** These dimensions are for graphic layout purposes. Graphic needs to be cut and test fitted to Sacagawea frame.



**NOTE:** Graphic files must be @ 150 dpi Finished Size. DO NOT send Flattened Files. Production can not manipulate the content, proportion or color of these files.

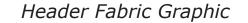
Sacagawea Backwall Fabric Header Graphic Dims 10'x10'

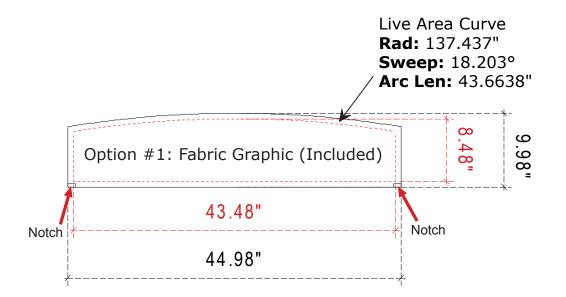
Product Name: VK-1230

Process: Colossus 8-Color/ Direct Print

Material: 1/8" Sintra

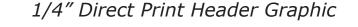
**Effective Date:** 09/20/13

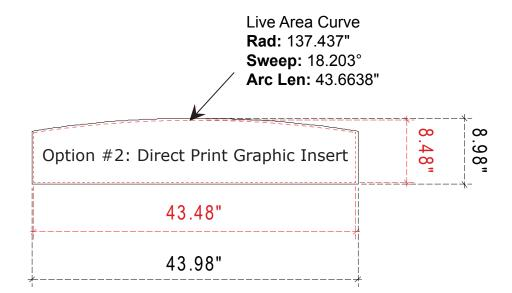




**Finished Size:** 44.98"w x 9.98"h **Live Area:** 43.48"w x 8.48"h

Add 3/4" bleed around perimeter Sew 1/2" Velcro into front perimeter





**Finished Size:** 43.98"w x 8.98"h **Live Area:** 43.48"w x 8.48"h

Add 1/4" bleed around perimeter

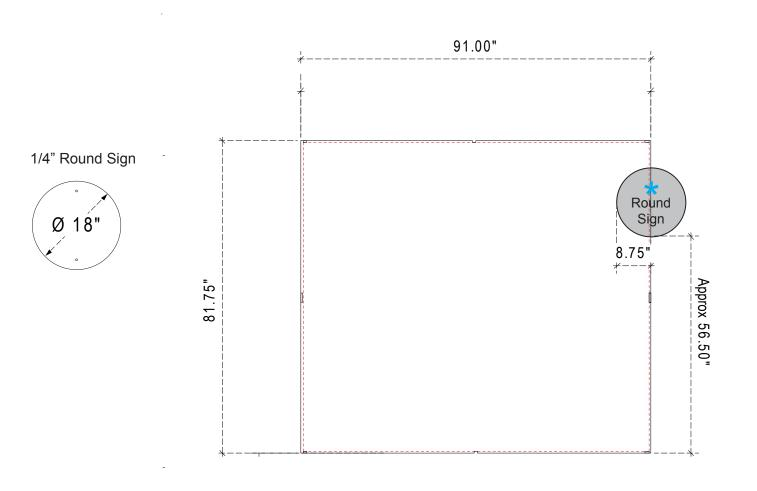
**NOTE:** These dimensions are for graphic layout purposes. Graphic needs to be cut and test fitted to Sacagawea frame.



Sacagawea Backwall Stand Off Graphic Dims 10'x10'

Product Name: VK-1230
Process: Direct Print
Material: 1/4" Sintra or Plex
Effective Date: 09/20/13

**NOTE:** Graphic files must be @ 150 dpi Finished Size. DO NOT send Flattened Files. Production can not manipulate the content, proportion or color of these files.



**NOTE:** When using headers with the Sacagawea unit a portion of the graphic will be covered. Please design graphic layout according to desired header shape and location.

**NOTE:** These dimensions are for graphic layout purposes. Graphic needs to be cut and test fitted to Sacagawea frame.

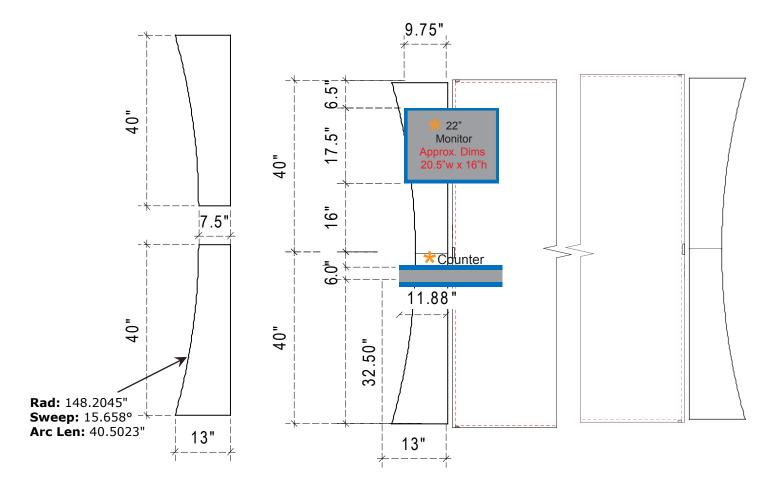


**NOTE:** Graphic files must be @ 150 dpi Finished Size. DO NOT send Flattened Files. Production can not manipulate the content, proportion or color of these files.

### A small portion of your graphic(s) may be hidden by monitor and counter. Please use these diagrams to position your graphics correctly.

Convex Wing for P-Series

20' Unit includes (2) Bottom Panels and (2) Upper Panels



**NOTE:** These dimensions are for graphic layout purposes. Graphic needs to be cut and test fitted to Sacagawea frame.



Mobile products for

extraordinary lives.

Product Name: VK-1230 Process: Direct Print Material: 1/8" Sintra or Plex Effective Date: 09/20/13

Sacagawea Wing Dims VK-1230 10'x10'